

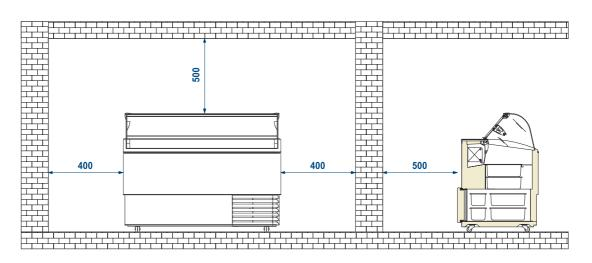


1 Installation



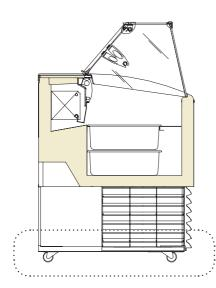
Attention

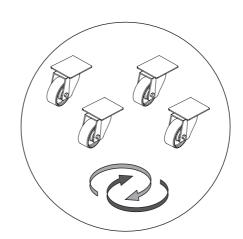
It is essential that you follow the distances indicated (mm) in order to correctly install the equipment.



2 Positioning

Warning The cabinet is equipped with pivoting whells for an easier handling. It 's absolutely necessary to stabilize after placement the equipment to the floor.





3 Load limits



Attention

It is essential **not to exceed** the load limits indicated in order not to alter proper air circulation and to thereby avoid the product from overheating.



ISETTA USE AND MAINTENANCE MANUAL

428000372**237**

